

BEAUTY AND SPACE



Welcome to our latest collection

LochAnna kitchens now offer 113 beautiful finishes, allow us to guide you through the different aspects of your kitchen journey. Boasting the perfect blend of quality materials, design features and innovative storage, enjoy visualising your dream kitchen.

Your plan and your kitchen

The experience of choosing your kitchen should be enjoyable, not daunting. This section aims to guide you through all of the elements you need to consider when planning your kitchen.

6 - 21

Kitchen Collections

With so much choice in style, design and colour it can be hard to know where to start. We have carefully grouped our designs into sections to help with the process.

22 - 103

Your finishing touches

Make the kitchen yours by adding your own personal choice of appliances, worktops, sinks, handles and lighting.

104 - 133









Kitchen Collections

To help with your selection we've grouped each door design into families



Washington - NEW

A velvet smooth painted shaker, finished in a choice of six subtle shades



Ricco - NEW

A solid timber handleless door in four complementary finishes



22 - 27 Mala

A painted high gloss superior quality finish in seven stylish colours, the best in Italian manufacturing



46 - 49 Profile

file 34 - 45

Ultra smooth handleless in five popular matt shades and seven beautiful glosses



Sculptured

Four gloss colours in a smooth clean handleless design for a minimalist look

50 - 53



Lastra - NEW 68 - 7

Six designer-look kitchens in smooth matt and textured grains



Grained 90 - 97

Cross modern and traditional borders with eight beautiful tones in a grained finish, stunning and affordable



Euro

Contemporary and chic in five gloss and three matt finishes makes this affordable collection a winner



Puro

54 - 61

A pure ultra high gloss kitchen at its very best in four stunning shades

62 - 67

84 - 89



Clarkwell

A versatile solid timber shaker door designed in 25 exciting finishes



Georgian

Selection of 25 colours, a charismatic and charming timber kitchen with a headed frame



Opaco

Subtle and uncluttered contemporary painted effect shaker in three matt finishes

98 - 101



Classic 102 - 103

Timeless and charming shaker style door in a warm vanilla finish



Your kitchen adventure

Choosing the right style of kitchen is only part of the project. Carefully selecting worktops and handles can make a huge difference to your design, not forgetting your choice of functional yet smart appliances, lights and accessories.







Accessories to maximise your space

From corner mechanisms, through to clever drawer storage and even pullout waste bins, so often an afterthought in many kitchens. There are a number of options available, see pages 112-115 for more information

Market leading appliance

A key consideration with your appliances is that they work around your lifestyle. Cooking functions are important to the avid chef and all dishwasher, laundry and refrigeration is A rated for reduced energy consumption. Choose from CDA, Matrix or Belling for a combination of functionality, stunning design and exceptional quality standards

See pages 130 -131







The latest solutions from **Carron Phoenix**

Stunning design meets practicality, exceptional quality and value. Choose from granite, stainless steel or ceramic to embellish your kitchen style



Create moods or illuminate work areas

A choice of cool or warm light to suit your kitchen style. Plinth, under or over unit lights provide the finishing touches



Practical and creative surfaces

Choose from Artis laminates, maia® or minerva® solid surface solutions, for seamless joints and integrated sinks or 'Solutions' in four beautiful











Our kitchen collections... chosen for you

All of our kitchens are carefully selected using our extensive experience of European Kitchen trends. With 113 different on-trend choices you can be sure of finding something that will transform your home and enhance your life for years to come.

Profile Collection



Ricco Collection

Profile Collection



Mala Collection



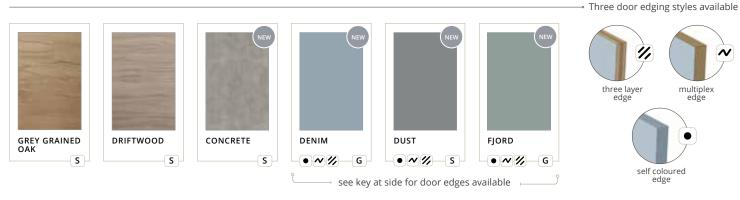
Puro Collection*



Euro Collection*



Lastra Collection



Grained Collection



Classic Collection


Opaco Collection*



Made to Measure

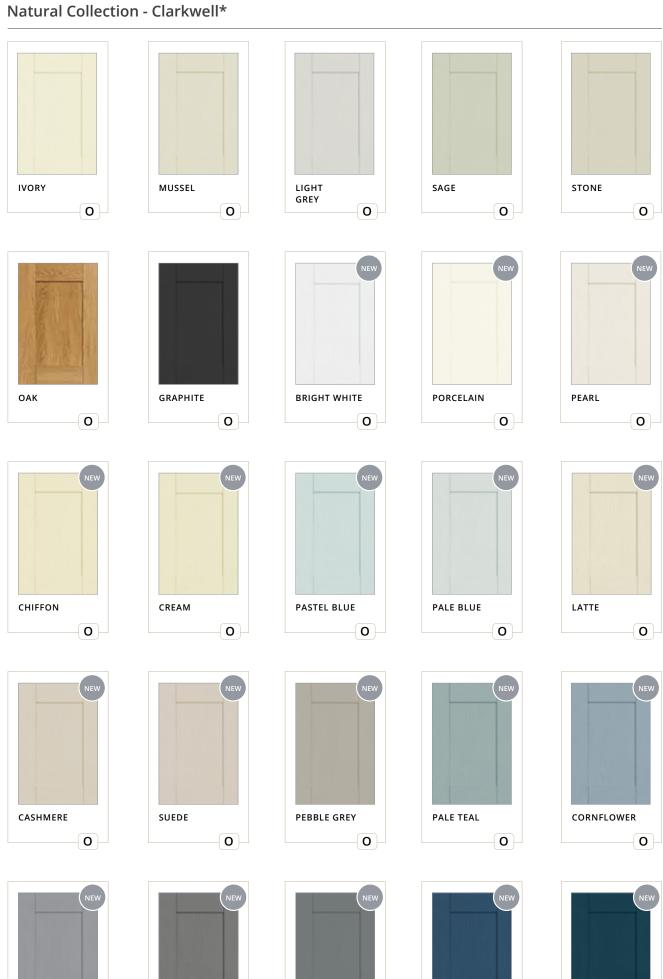
 $f{\star}$ To help you create a bespoke finish Made to Measure doors are available in this range.

Natural Collection - Washington



SUPPLIED CABINET COLOUR

- **W** White
- **S** Stone Grey
- O Oak **V** Vanilla
- **G** Grey Linen



COOL GREY

0

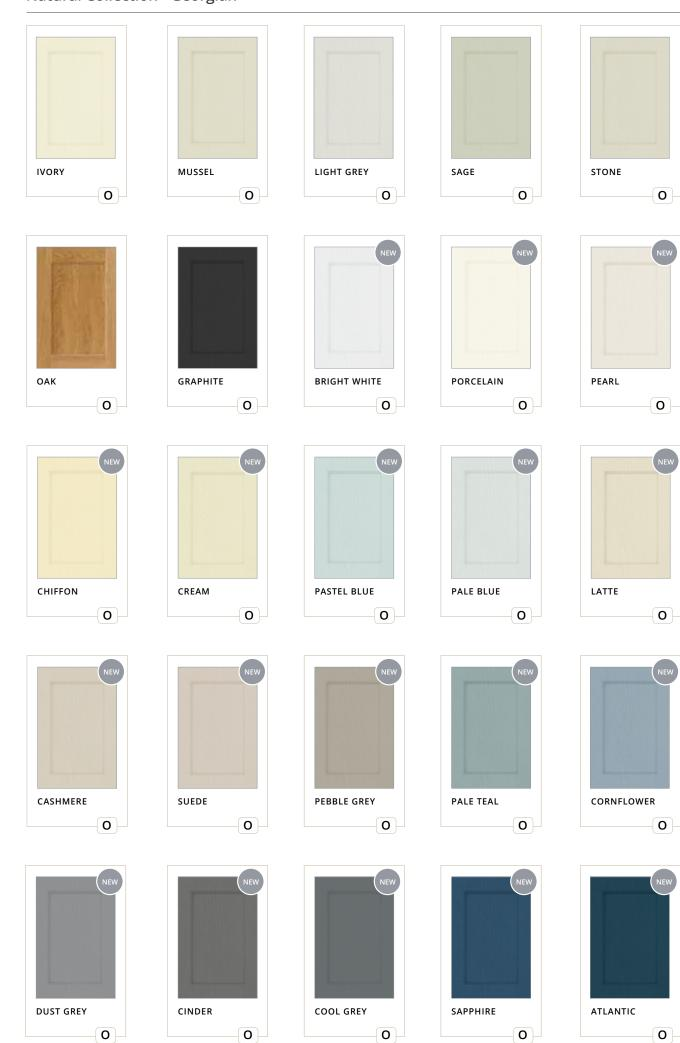
SAPPHIRE

0

ATLANTIC

0

Natural Collection - Georgian*



0

DUST GREY

CINDER

Crafted, robust cabinets.

The installer's choice, cabinets are engineered using only the finest materials.





REMOVABLE BACK PANEL IN BASE UNITS

A simple yet ideal way to aid installation and service access











Sturdy soft close drawers in a choice of Excel grey or Slimline Excel Plus graphite. Featuring stylish glass accessories as shown on page 114. Both drawer versions offer an impressive 40kg load bearing capacity.

Colour Choices



Lissa Oak









PVC EDGED CABINET PANELSAll panels are fully edged to protect

against moisture penetration



Offers flexibility when accommodating pipework 45-70mm



Creates a clean look inside the cabinet & offers a 15mm wiring void



ADJUSTABLE LEGSProtects against moisture ingress and is an easy way of making the cabinet level



ALL 18MM THICK HIGH DENSITY
PANELS IN BASE CABINET
No weak points - extra sturdy



SOFT CLOSE DOORS AS STANDARDSoft close hinges, in a choice of colours, nickel or titanium (as shown)



MINIMAL HOLES IN SIDE PANELSFor a clean high-end appearance

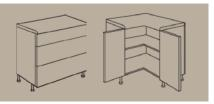


Solid sides, base and backs for durability & added peace of mind



CABINETS AS STANDARDAmple storage and can fit a full sized 12 inch dinner plate







Solutions

Finished Kitchen Surfaces & Panels

A range of worktops and accessory panels in three realistic woodgrains & one concrete effect. Offering you a natural contrast to modern door finishes, whether your kitchen choice is matt, gloss, cream, mussel, white or any of the shades of grey, you can include Solutions. Create open shelves and bespoke units that are seen in the most contemporary rooms to produce that finishing touch. See page 30 for more ideas.



Shelving

Use Solutions panels to create practical but fashionable shelving to complement your kitchen. Shelving can be the answer to an unusual sized space or a challenging ceiling pitch



Worktops

Matching the other panels in the Solutions collection, the worktops and breakfast bars have a realistic grain and texture, providing that solid timber or concrete effect without the worry of upkeep



Splashbacks & upstands

An effective and modern alternative to tiles. Simple to install and you'll enjoy the benefit of Solutions for years to come



Solutions Natural Oak

Solutions White Oak



Solutions Tobacco Oak



Solutions Concrete



Open Shelving

A stunning open display adds a richness to a modern Dove Grey kitchen

Miele The ultimate stylish and practical storage, our Larder Tower incorporates Excel Plus Glass drawers with integrated soft close and allows easy access to all your kitchen essentials

DISCOVER THE POSSIBILITIES

Interesting and practical storage solutions can make all the difference in your kitchen. LochAnna's innovative range of storage options are designed to allow you to hide away clutter and create your dream kitchen that works for you every day.



BLIND CORNER LARDER Maximise space with our new blind corner larder. Compatible with our new Kesseböhmer Le Mans storage for easy access to your essentials



1000mm PANTRY
Provides loads of storage space. The optional glass
shelf is the perfect addition if you'd like to use as a
practical storage space for your kettle or toaster

CORNER LARDER

Make the most of your space with our corner larder, with a mix of tall storage and shelving



THE ART OF CHOOSING

Get imaginative with your design to create a unique kitchen that reflects your personality and style. Mixing colours and textures creates exciting contrasts that catch the eye and make a statement. All LochAnna studios have samples of our doors, worktops and even hinges that you can put together and see what works for you.

Use your imagination, get creative and have some fun!

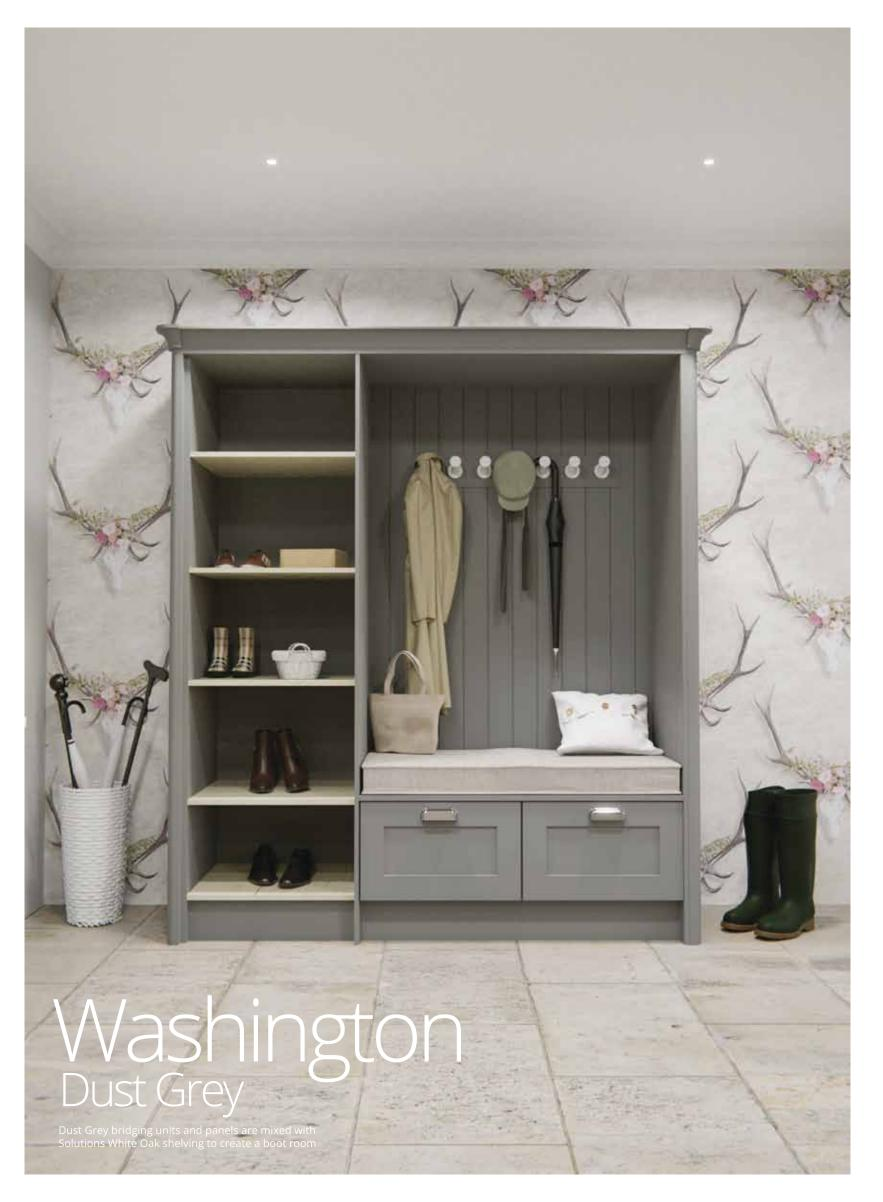












Natural Collection NEW Washington




A velvet smooth painted shaker, finished in a choice of six subtle shades

A traditional painted shaker kitchen that delivers understated luxury. Soft and smooth to the touch yet durable and hardy to stand up to everyday life

Accessorising this kitchen with mantle shelves or wine and plate racks creates a traditional room, or include square end posts for a more modern influence





Washington Porcelain & Dust Grey

New Washington Porcelain and Dust Grey, on oak cabinets with mantle shelf - dressed with handles H1020 and H1027









Mala Collection

Italian styling at its very best

Using the finest paints and lacquers, Mala offers a robust ultra high gloss finish in a series of contemporary tones

The latest colours create a crisp appearance, whilst curved units and designer accessories allow for a lavish design

Create a stunning contrasting look by pairing Mala with Solutions shelving

Door finishes







Gloss Graphite





Mala **Porcelain**

Shown in Porcelain Gloss and new linen grey cabinet with new handle H1015 and Copper Fleck minerva® worktop



33

feature

Stunning and practical corner larder available in Linen, Oak, Stone Grey & White cabinets (Linen shown)



Profile Collection

A contemporary handle-less door representing the very best in Italian styling

Using precision painting and lacquering techniques, the Profile Collection offers a choice of super gloss or silken matt finishes to help you create your dream kitchen

Choose from the latest colours and finishes and enhance your design with curved units and appealing accessories

Door finishes







Profile Gloss White

White offers a timeless bright kitchen providing you with a limitless choice when choosing worktops and accessories. Dressed with 25mm minerva® Peak Stone



feature

external corner post with a matching channel to provide a linear continental touch



feature

curved door available for base and wall cabinets



Profile Matt Dust Grey

Showing the versatility of Dust Grey – this time in a matt finish and dressed here with 42mm maia® Iceberg worktops and upstands



Open Shelving

A stunning open display in Solutions Natural Oak adds a richness to a modern dust grey kitchen, shown with a full height larder door, unique to the Profile Collection







Ricco Collection NEW



A solid timber handleless door in four complementary finishes

A unique fusion of two popular door styles, Ricco blends handleless and shaker designs effortlessly to create a distinctive choice for your kitchen

The solid ash frame and beautifully grained veneered centre panel bring a touch of luxury, enhanced by the rich colour palette

Ricco works best when you make it your own – mix two colours, or even pair it with our Profile Collection to create a real statement kitchen

Door finishes







Light Grey

Porcelain

Mellow Oak





Deep Oak





Sculptured Collection

Handleless designs, stunning kitchens

The handleless concept continues into the Sculptured Collection, offering you a choice of four gloss finishes from which you can create your practical and stylish kitchen

Door finishes



Gloss Cashmere Gloss Cream

Gloss Anthracite

Sculptured **Cashmere**

Currently one of the most desirable kitchen colours - Cashmere really delivers on style and design. Shown here with 42mm maia® Cristallo worktops, featuring the stainless steel undermounted sink to complete the perfect look





Euro Collection

Stylish and unassuming, a stunning modern kitchen

With a choice of eight clean modern colours in matt and gloss finishes, the attraction of the Euro Collection speaks for itself. A clean and practical kitchen that is contemporary and easy to live with

Mix shades, add your choice of worktops and splashbacks to build your personalised kitchen

Door finishes

Matt Dove Grey



Matt Mussel





Gloss Dove Grey

Dove Grey attracts customers who are in touch with the current trend for shades of grey. Dove Grey is a light but definitive tone that works well with modern woodgrains, shown with handle H941







Euro Matt Mussel

Modern and practical - Matt Mussel combined with the arch ended handle H264 makes this a strong design statement



Puro Collection

With its superior gloss finish, a Puro kitchen is a statement of quality

Available in four fresh colours, the pure high gloss finish makes a spectacular statement in a modern kitchen

Create beautiful lines and symmetry in your kitchen using curved units, wide pan drawers and bi-fold units

To achieve a truly unique design with contrasting textures and colours, pair Puro with our Lastra Collection doors and our Solutions shelving or panelling

Door finishes

Gloss White







Gloss Mussel









Lastra Collection

Simple styling with bold accents

The Lastra Collection brings together six modern finishes that let you get creative and have some fun with your kitchen design

With a mix of on-trend colours, the latest natural textures and a choice of door edging styles, you can customise your design to reflect your personality

If you really want to make a statement, combine with a gloss door from one of our other collections

Door finishes

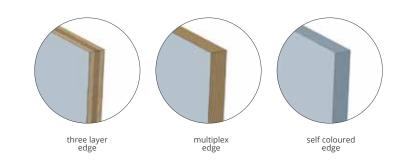
Denim*







* Three door edging styles available







Lastra Dust Grey, shown with the new multiplex edging and the Excel Plus drawer box – up-to-the-minute styling









Natural Collection Clarkwell

A refined solid timber shaker in a choice of solid oak and 24 painted finishes

The Clarkwell Collection is a much sought after style suited to classic and modern homes. The natural woodgrain comes alive as the finishing process takes place

Choosing from a rich colour palette of blues, greys and greens, you will have a kitchen of distinction







Natural Collection Clarkwell Mussel & Pale Teal

Create a fresh look by mixing brighter colours and make the kitchen your own. Dressed with 25mm minerva® Carrara White worktop and stainless steel handle H820








Clarkwell Light Grey and Sage

A beautiful and fresh mix of two colours creates a spectacular result. Dressed with 25mm minerva® Carrara White worktops and pewter handles H486/504



Georgian

An impressive solid timber Ivory painted door shown dressed with handle H962

Natural Collection Georgian

A solid timber shaker with a subtle beaded detail in a choice of solid oak and 24 painted finishes

The Georgian Collection is very special. Manufactured in the same factory as Clarkwell, the beading detail sets Georgian apart from the crowd

Black, copper or chrome handles will make this kitchen unique – a discerning choice









Butlers Pantry, available in Lissa Oak - A classic and practical addition to your Georgian kitchen - available in Grained, Washington and Clarkwell Collections also



Georgian Light Grey – the beaded shaker design with a stunning grain. Dressed with handles H1009/10





The Grained Collection

Beautiful and practical woodgrain effect shaker kitchens

With eight luxurious earth tone colours and a light oak effect, the Grained Collection is a stunning and attainable alternative to painted timber kitchens. The natural colour palette is designed to work in harmony, so you can mix colours across your kitchen units to reflect your own style

Add richness to your kitchen design with the curved end posts, or use bi-fold units and contemporary handles to achieve a more modern finish

Door finishes



Grained Dove Grey & Dust Grey

Cool and neutral Dove Grey mixes beautifully with Dust Grey to enhance many room and decor styles. Dressed in this set with 25mm minerva® White worktops and H150 cup handles, H149 knobs









feature

Glass cabinets offer a smart solution for featuring your display items



feature

Curved end post offers a distinguishing feature



feature

Curved doors available in all colours in The Grained Collection





Opaco Collection

A simple and smooth classic shaker-style kitchen

Available in three neutral colours, Opaco offers a matt smooth painted effect shaker. Dress your kitchen traditionally with cup and knob handles, or add a contemporary twist using simple bar handles. Whichever you choose, you've got a timeless kitchen to be enjoyed for years to come

Three colour choices, all offering curved doors and choice of pan drawers

A clean matt shaker with no lines or grooves

A classic, timeless choice

Door finishes





Opaco **White**

Fresh and soft Opaco White. Dressed with 25mm minerva® worktops and handles H1002/149





Classic Collection

Timeless beautiful kitchens

A timeless, beautiful kitchen

A clean and simplistic shaker design that looks fabulous in any home

Colour coordinated cabinets complete the look

Can be dressed to look traditional or contemporary

Door finish

Vanilla Shaker

(1)

Doors and drawer fronts are not pre-drilled for handles, allowing you to choose alternate designs to those featured in the range photographs.

1. Handle H941 10mm Thick Chromed D-Handle 200mm Long x 30mm High 160mm or 192mm centres

2. Handle H947 25mm Thick Chromed D-Handle 205mm Long x 29mm High 160mm or 192mm centres

3. Handle H1004 Long Satin Front Fix Puro Handle 200mm Long x 10mm High 15mm Projection / 196mm centres 4. Handle H1008 Long Satin Back Fix Puro Handle 200mm Long x 10mm High 15mm Projection

5. Handle H1003 Long Chrome Front Fix Puro Handle 200mm Long x 10mm High 15mm Projection / 196mm centres

6. Handle H1007 Long Chrome Back Fix Puro Handle 200mm Long x 10mm High 15mm Projection 7. Handle H146 20mm Thick Satin Nickel D-Handle 180mm Long x 35mm High 160mm centres

(13)

7

8. Handle H931 23mm Satin Nickel D-Handle 177mm Long x 37mm High 160mm centres

9. Handle H919 25mm Thick Brushed Nickel D-Handle 202mm Long x 32mm High 160mm centres 10. Handle H918 20mm Thick Satin Nickel D-Handle 150mm Long x 28mm High 128mm centres

(14)

11. Handle H933 22mm Thick Satin Nickel D-Handle 170mm Long x 30mm High 160mm centres

12. Handle H018 Chrome Sparkle Handle 200mm Long x 25mm High 160mm centres 13. Handle H022 15mm Satin Nickel D-Handle 200mm Long x 28mm High 160mm centres

(15)

14. Handle H932 15mm Thick Satin Nickel Strap Handle 206mm Long x 24mm High 192mm centres 8

15. Handle H003 24mm Thick Satin Nickel D-Handle 152mm Long x 25mm High 128mm centres



16. Handle H222 12mm Thick S/Steel Bar Handle 220mm Long x 30mm High 160mm centres

17. Handle H318 16mm Thick S/Steel Bar Handle 236mm Long x 36mm High 177mm centres

18. Handle H916 16mm Thick S/Steel Bar Handle 336mm Long x 36mm High 277mm centres 19. Handle H951 22mm Tubular Boss Handle Brushed Nickel 332mm Long x 25mm High 320mm centres

20. Handle H950 22mm Tubular Boss Handle Brushed Nickel 172mm Long x 25mm High 160mm centres

21. Handle H1013 16mm Curved End Handle Chrome 200mm Long x 25mm High 196mm centres 22. Handle H1015 16mm Curved End Handle Copper 200mm Long x 25mm High

23. Handle H1011 16mm Curved End Handle Brushed Nickel 200mm Long x 25mm High 196mm centres

24. Handle H820 16mm Thick Steel Collar Handle 165mm Long x 30mm High 128mm centres 25. Handle H917 16mm Thick S/Steel D-Handle 185mm Long x 38mm High 160mm centres

26. Handle H264 14mm Thick Steel Arch End Handle 200mm Long x 34mm High 160mm centres 27. Handle H5615 23mm Steel Long L Shape Handle 525mm Long x 23mm High 512mm centres

(25)

26)

28. Handle H5616 23mm Steel Medium L Shape Handle 268mm Long x 23mm High 256mm centres 29. Handle H5617 23mm Steel Short L Shape Handle 140mm Long x 23mm High

29)

Handles are illustrated in relation to each other. Please see each description for sizes.

27)

(28)



55mm Diameter x 38mm High

Handles are illustrated in relation to each other. Please see each

(44)

47)

(49)





50. Handle H1029 Copper Oval Knob 64mm Long x 35mm High 35mm Projection

51. Handle H1023 Copper Cup Handle 104mm Long x 32mm High 64mm Centres | 23mm Projection 52. Handle H1017 Brushed Copper L Shaped Handle 155mm Long x 10mm High 96mm Centres | 16mm Projection

53. Handle H1018 Stainless Steel D Handle 200mm Long x 17mm High 160mm Centres | 29mm Projection 54. Handle H1019 Black Chrome D Handle 200mm Long x 17mm High 160mm Centres | 29mm Projection

55. Handle H1020 Chrome Cup Handle 130mm Long x 38mm High 64mm Centres | 28mm Projection 56. Handle H1028 Black Satin Square Knob 59mm Long x 43mm High 38mm Projection

57. Handle H1026 Black Satin Round Knob 59mm Long x 43mm High 38mm Projection

58. Handle H1027 Chrome Square Knob 59mm Long x 43mm High 38mm Projection 59. Handle H1025 Chrome Round Knob 59mm Long x 43mm High 38mm Projection 62

(56)

60. Handle H1024 Black Satin Cup Handle 104mm Long x 32mm High 64mm Centres | 23mm Projection

61. Handle H1030 Antique Bronze Cup Handle 95mm Long x 30mm High 64mm Centres | 28mm Projection 62. Handle H1022 Chrome Cup Handle 104mm Long x 32mm High 64mm Centres | 23mm Projection

63. Handle H1029 Antique Bronze Knob 30mm Diameter x 26mm High Handles are illustrated in relation to each other. Please see each description for sizes.

Space saving storage solutions



Life can be more simple.

Why not add storage options to make access into your cabinets much easier?

Our range of powder coated Kesseböhmer tall and base unit clever storage options save you bending and reaching into those hard-to-access places.

The name Kesseböhmer stands for innovative solutions and a powerful blend of design, function and quality, all backed by a 10 year guarantee.

larder storage



300mm Soft Close Larder Pull Out with Baskets



600mm Soft Close Tandem Larder with Baskets



500 / 600mm Tandem Solo Larder with Baskets



Soft Close 150mm Pull Out Base with Trays



Soft Close 150mm Pull Out with Towel Rail & Tray



base unit storage

Soft Close 300mm Pull Out Base with Baskets

corner unit storage




Le Mans for 1000mm Corner Larder (4 x Trays),



Le Mans for 1000mm Corner Base Unit (Supplied in pairs). LH/RH available. Soft close attachments available. Suitable for use underneath a drawer



Magic Corner for 1000mm Corner Base Unit. LH/RH (RH Shown). Soft close.



34 Carousel for 950L Corner Base Unit. 700mm Diameter, Supplied in pairs.

excel corner optimiser



Universal corner optimiser. Available in 3 sizes, 800mm, 900mm and 1000mm base



Extend front baskets



Pull front baskets sideways



Extend rear baskets - for full access

Storage solutions + accessories!

Drawers make access so much easier, use internal drawers as an effective way to optimise storage. Consider integrated waste bins, usually an afterthought in kitchen planning.



Excel pan drawers



Excel Plus pan drawers with solid graphite sides



Excel Plus larder drawers in 300, 500 and 600mm. Shown with glass sides and front accents. (Must be fitted with 165° hinges)



Oak effect drawers



Excel standard internal drawer 300-1000mm



Excel larder drawers available in 300, 500 and 600mm (Must be fitted with 165° hinges)



Excel pan drawer glass sides



Excel pan drawer with optional grey metal sides



Excel pan drawer dividers (500, 600, 800, 900 and 1000mm) for glass sided pan drawers



Excel drawer cross & lateral dividers (600, 800, 900 and 1000mm)

114




Cutlery tray available in 400mm to 1000mm widths, dark grey to fit Excel Plus also available



Beech adjustable cutlery tray – available in two sizes to suit drawer widths 400-600mm and 800-1000mm



Soft close Salice nickel hinge



Soft close pull out baskets. Available in





Soft close Salice titanium hinge

Telescopic towel rail in aluminium effect



Mirrored Plinth



Eco bin (40L) 1 x 20L, 2 x 10L Suits 400mm base




Eco Bin (68L) 1 x 34L, 2 x 17L Suits 600mm base



Waste bin (10L) suits 400mm base (min)



Eco bin (30L) (1 x 20L, 1 x 10L) suits



Sink base liner, available to suit cabinets 500 -1000mm



Drawer anti-slip matting, available in 1m lengths



Breakfast bar leg



Hole cover caps

LED Lighting solutions

One of the first things you'll need to consider when planning your new kitchen is the lighting, as wiring needs to be installed at the start of the project, before plastering, decorating and the fitting itself. It's an integral part of any scheme and this is your perfect opportunity to create the right ambience. Most lights are dimmable and available in either cool or warm white to suit the kitchen style and tone. Your designer will guide you on the extensive range available.



Primo - Flexible Strip Light

Has connection points every 100mm, and can be cut at each of these points. Useful for plinths, inside cabinets or under worktops



VERSO - LED Drawer Light

The ideal solution to illuminate pan drawers. (600/900mm)



SLS Quadra - LED Under Cabinet Light

Boasting an ultra modern design this fitting is great for task lighting in the more contemporary kitchen



Alti - LED Under Cabinet Light

The latest prismatic LED technology, the LEDs are diffused by a frosted cover, making for a more aesthetically pleasing appearance



- Aluminium finish
- Cool white & warm white LED available

Available with sensor



Stainless Steel finishCool white & warm white LED available

This is just a small selection of lighting solutions available - ask for details



Worktops

A varied selection of worksurface materials offer a wide range of solutions to suit your budget and desired finish.



maia

Acrylic capped core in 15 colours with curved end and sink module options



Artic

Quality laminates in a range of finishes and textures, with a choice of thicknesses and over 50 colours




minerva®

25mm thick solid worksurface offering a number of design ideas in 15 colours with factory finished sink modules



Solutions

Three robust pvc edged realistic woodgrains and a new concrete effect with complementary panels



why choose maia®?

maia[®] is a stylish and durable range of solid surface worktops.

Seamless joints and a silky smooth finish make **maia's** designer worksurfaces a luxurious addition to your home. Designed to have the appearance of stone without the high cost and inherent drawbacks, **maia** surfaces are highly heat resistant, impenetrable to dirt, dust and bacteria and easy to clean.

Available in a range of colours to suit every home, **maia** solid surfaces are both functional and beautiful. Feel the difference with **maia**.

colour palette



create the look...



matching curved worksurfaces available to add a designer feel



why not install a maia sink module with drainer grooves & factory finished edges?



end panels complement the curved overhang perfectly

Quality assured

- ✓ Barcol Hardness EN59
- ✓ Light Fastness ISO 4892
- ✓ Fungal Resistance EN ISO 846
- ✓ Food Safety EN V 1186
- ✓ Bacterial Resistance EN ISO 846
- ✓ Exposure Dry Heat EN 438-2.8





minerva® solid acrylic worksurfaces...

Welcome to minerva® a new, practical and solid kitchen worksurface manufactured using state-of-the art technology.

Delivering a luxurious appearance, cool pleasing touch and robust performance from its solid 25mm thick material,
minerva® has the advantage of being the same colour throughout. This means that sweeping curves and two tone
worktops can be easily created plus Belfast sink fitting is not an issue due to benefits of the product being 100% waterproof.

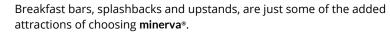




Imperceptible, seamless, solid joints

Thanks to the solid acrylic core there are no concerns with water ingress. minerva® is designed to deliver the best possible aesthetic results. With our renowned jointing strength minerva® is rock solid! Nor are any special preparation procedures necessary to achieve beautifully imperceptible, seamless joints.





Optional adjustable seam setting device with suction clamps for easier jointing.



Prefabricated sink solutions
Undermounted sink modules with
factory applied drainer grooves save
time when it comes to preparation
and installation.



Factory finished edges ready for fitting

All minerva® worksurfaces are supplied ready for installation with smooth factory finishing on exposed edges.









minerva® colour palette...

There are 15 superb colours to choose from with a number of light options to suit darker kitchen door finishes.



^{*}Each of these worksurfaces are unique, reflecting the natural appeal of marble and stone.

Routine cleaning

minerva® does not require any specialist cleaning, simply wipe off with a damp cloth and soapy water. The worksurface should then be rinsed with clean water and wiped dry. Persistent marks can be removed by using a mild abrasive cleaner, but harsh scouring powders should be avoided. Unlike marble and granite, minerva® is non porous, hygienic and will resist most household chemicals including alcohol.

Heat

minerva® will withstand heat better than many alternative surface materials with boiling water and cooking splashes not being an issue. As with maia¹ however, all hot pot, pans and other heat generating devices should always be placed on a trivet or worktop protector rods.

minerva® is supported by the FIRA Gold Award for product excellence and covered by a 10 year manufacturer's product guarantee.

Minor scratching

As with maia, kitchen utensils and unglazed crockery can sometimes cause scratches that will be more evident on darker colours. Use of a cutting board is essential though minor scratches can easily be removed using the abrasive pad and other items from the care kit.







Whilst minerva® sink modules are made from a solid piece of material, the recessed sections may have a slightly different pattern on some décors due to the spread of the coloured chips.

Laminate worktops surfaces. LochAnna Solutions, three realistic 38mm woodgrains or new concrete in 28mm will give you a chance to coordinate your worktops, splashbacks and open shelving to complement your kitchen design. Artis worktops, splashbacks and upstands are available in over 50 stunning shades – this means you won't ever be stuck for choice. Your kitchen studio will have samples to help make your decision.

Artis Laminates



Granite

Subtle surface detail highlighted by a soft polished sheen gives the authentic look and feel of natural stone. Available in nine finishes



Burnish

Combining a gently undulating surface with a subtle gloss element, available in 12 finishes, the softly shimmering patina entices the eye and is appealing to the touch



Class

Beautiful, chic and hygienic Gloss reflects the ambience of your kitchen surroundings, in three stone effects



Snow

With stunning metallic-gloss accents, Snow replicates the finish of polished quartz at a fraction of the cost. Available in six finishes



Bohemian ABS 40mm

Available in nine stunning finishes, Bohemian Chrome 40mm is a chic and affordable alternative to glass quartz surfaces



Crystal

Available in six finishes, Crystal offers the silky smooth feel of

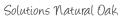


Silkwood

Superb print definition and innovative texture capture the classic detail of exotic species. Choose from eight finishes

28mm Solutions Concrete breakfast bar and worktops







Solutions Tobacco Oak



Solutions White Oak



Solutions Concrete

Solutions

Finished Kitchen Surfaces & Panels

A range of worktops and accessory panels in three realistic woodgrains & one concrete effect. Offering you a natural contrast to modern door finishes, whether your kitchen choice is matt, gloss, cream, mussel, white or any of the shades of grey, you can include Solutions. Create open shelves and bespoke units that are seen in the most contemporary rooms to produce that finishing touch.



Shelving

Use Solutions panels to create practical but fashionable shelving to complement your kitchen or living area. Shelving can be the answer to an unusual sized space or a challenging ceiling pitch



Splashbacks & upstands

An effective and modern alternative to tiles. Simple to install and you'll enjoy the benefit of Solutions for years to come



Worktops

Matching the other panels in the Solutions Collection the worktops and breakfast bars have a realistic grain, providing that solid timber effect without the worry of upkeep. Look out for the vertical end grain, this definitely creates an authentic timber look



Open Shelving

A stunning open display adds a richness to a modern Dove Grey kitchen



Appliances

Don't forget that we can satisfy all your appliance needs with a choice of Matrix, CDA or Belling brands. CDA are synonymous with design and cutting edge technology, offering a 5 year parts and 2 year labour guarantee. Belling have been bringing clever ideas and quality appliances for over a century and this British brand remains one of the most trusted and well known manufacturers.



Cooking

All your needs are more than covered, from ovens in single, double and range cooking plus a series of hob options in electric and gas, and not forgetting the extractor which is offered in many great styles



Cooling

Refrigeration is offered in fully integrated models in all the built in sizes to suit our kitchens. High efficiency energy class is also a feature to keep the energy bills to a minimum. Wine coolers in several sizes are also available to create a smart focal point



Dishwashing

Once seen as a luxury but now a fundamental part of any kitchen. There are a number of size options and specifications available, with slim-line or full width models and all A rated for energy consumption



Laundry

Washing and drying with a multitude of programmes is important in today's busy kitchen with fully concealed laundry products available from both brands

Sinks & Taps

Our stunning range of sinks & taps combine innovative design with ultimate functionality. From traditional charm to cutting edge minimalism, our collection encompasses the very best modern design and materials to help you create a kitchen bursting with beautiful products and superb features.



Granite

Moulded from a mix of 20% resins and 80% granite, these sinks really stand up to the most rigorous of tests, with anti-bacterial agents built in



Stainless Steel

Still today's most popular material in square, rounded, deep or shallow bowl options - there are a number of styles or configurations to choose from



Ceramic

For the traditionalist there are several shapes and sizes with Belfast or over mounted models in the portfolio



Taps

Ultra modern pullout spray taps, traditional swan neck or single lever - the choice is yours with chrome, steel and even black alternatives available



range content

some cabinets are not available in selected ranges, please ask for details





Highline Base





800 / 900 / 1000mm



300 / 400 / 500 / 600mm



800 / 900 / 1000mm Single Drawer /



Drawerline Base







800 / 900 / 1000mm



800 / 1000mm Drawerline Corner Base



950mm L Corner Base



400 / 500mm 4 Drawer Base (range dependent)



500 / 600 / 800 / 900 / 1000mm 3 Pan Drawer Base



600 / 800 / 900 2 Pan Drawer Base (selected ranges only)







Curved Base Unit (selected ranges only)



600mm Built Under Oven Housing with/without drawer

600 / 800 / 900 /1000mm

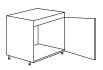
Bi-Fold Unit

Curved Wall Unit

300 x 320mm

(selected ranges only)

Housing Unit



Sink Base (Requires



300 / 400 / 450 500 / 600mm Wall





800 / 900 / 1000mm



600/900mm

600 boiler

















Diagonal Wall



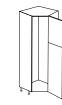
trimming on site)



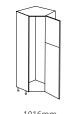




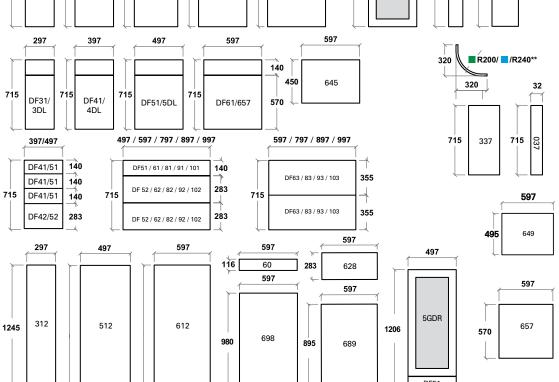






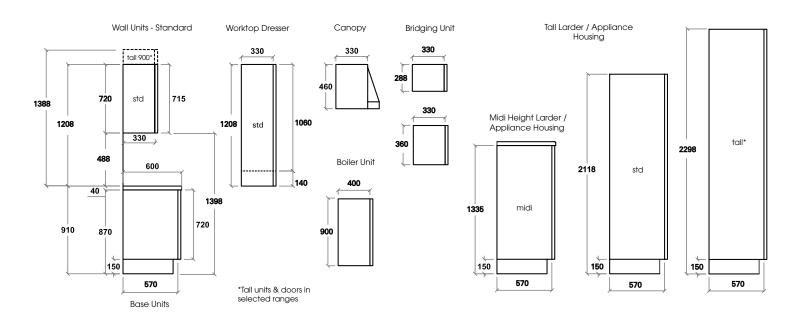




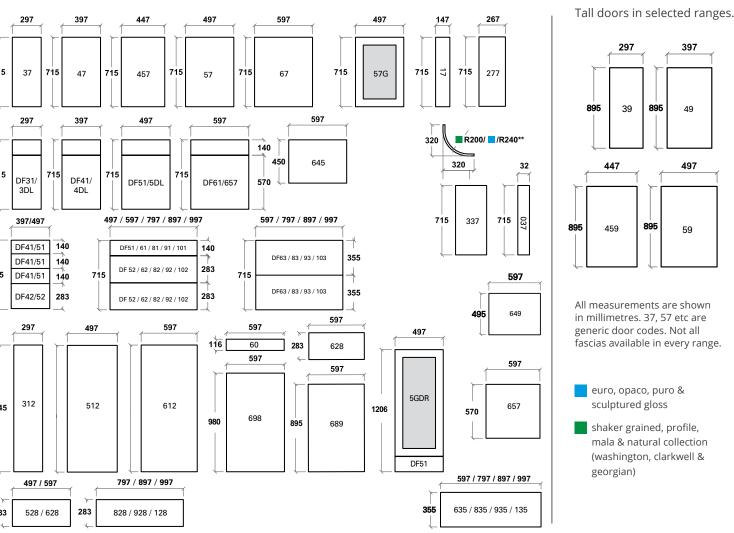


technical specifications

end elevations all measurements are shown in millimetres and are nominal sizes.



Fascia dimensions and codes





50/50 Fridge

900mm Oven

+ Micro Housing Unit

600 larder

900mm Oven

Housing Unit

600 larder



Dresser Unit



500mm Glass (selected ranges only)





70/30 Fridge



Freezer Unit



600mm Oven

Housing 1 Drawer

600 larder



500mm Glass

Wall Unit

(selected ranges only)





Housing Unit

1000 larder

with 4 doors





Housing Unit

600mm Double

Oven Midi Housing

600mm Oven/





with 2 drawer









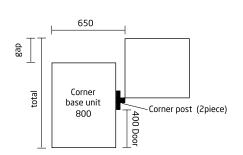
1000 larder 1000 larder 1000 larder with 4 doors / with 2 doors / with 2 doors /





corner information

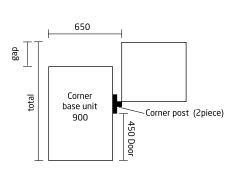
800mm Conventional Corner Base Unit



If using alternative door sizes the gap to the wall changes and centre post of cabinet would require

300mm door = 150mm gap (950mm total) 400mm door = 250mm gap (1050mm total) 450mm door = 300mm gap (1100mm total)

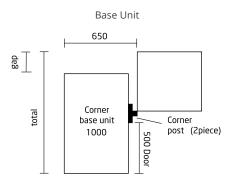
900mm Conventional Corner Base Unit



If using alternative door sizes the gap to the wall changes and centre post of cabinet would require

450mm door = 200mm gap (1100mm total)

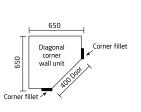
1000mm Conventional Corner



If using alternative door sizes the gap to the wall changes and centre post of cabinet would require refixing.

500mm door = 150mm gap (1150mm total) 600mm door = 250mm gap (1250mm total)

650mm Diagonal Wall Unit



Cabinet Dimensions 632mm. (Requires colour matched infil panels)

1016mm Diagonal Corner Larder 1016

Diagonal corner

1016

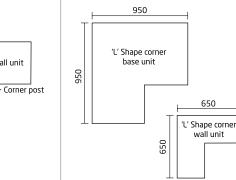
plant on panels

Wall unit

Corner

Diagonal corner larder - may require

600/900mm Conventional Note:- Walls must be square to Corner Wall Unit accommodate L shaped units.

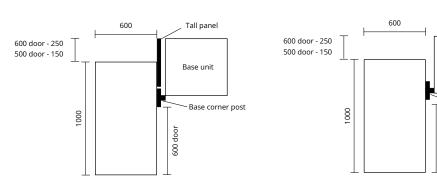


'L' Shape Corner Units

1000 Blind Corner Larder

to Base Unit

1000 Blind Corner Larder to Larder



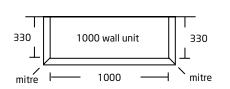
When installing a 1000 blind corner larder adjoining (90 degrees to) a base unit please order a tall plant on panel to blank off/ fill the space between the opening door and wall. You will also need to order or fabricate a base corner post for under the worktop.

When installing a 1000 blind corner larder adjoining (90 degrees to) another tall/larder unit a plinth will be included to make a suitable corner post.

Cornice & Light Pelmet

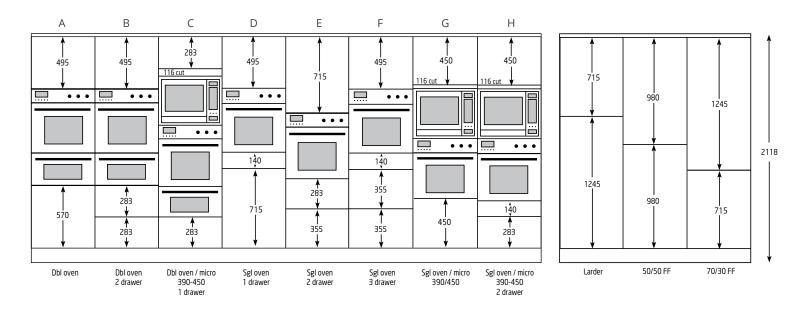
To calculate correct amounts of Cornice and Light Pelmet measure the distance along the front of all the wall units, plus the returns where necessary.

Also, when ordering Cornice and Light Pelmet add 100mm per cut where a joint is necessary. Note: 2 cuts make 1 mitre (see example)

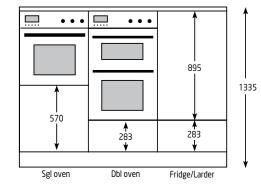


330 + 1000 + 330 = 1660mm +4 cuts (2 mitres) = 400mm mitre 2060mm

Standard appliance housing / Larder / Fridge Freezer (FF) configurations

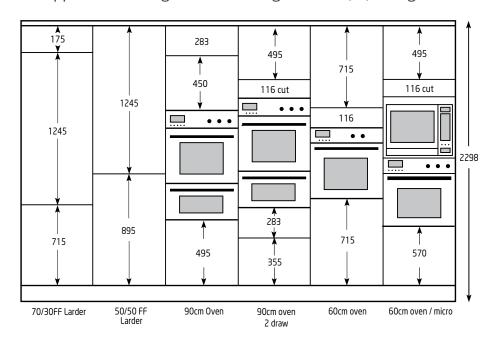


Midi appliance housings



For oven / microwave units you will need to install a filler panel, cut to suit from a 116mm oven fascia

Tall appliance housings / Larder / Fridge Freezer (FF) configurations

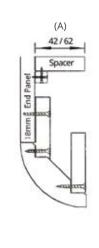


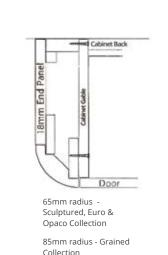
Curved end posts

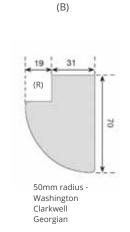
(A) Allow an extra 65-100mm (dependent on range) for planting on curved end post. Fix end panel using 18mm packers first, then align to edge of door. Ensure 18mm packer closest to front of cabinet is from door matching material for base/tall posts.

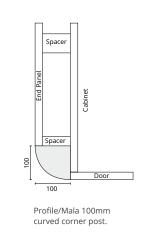
This will ensure co-ordinated finish at plinth level.

(B) For the 50mm post in the Natural Collection, fit flush to door and insert a colour matched panel in the rebate (R), packing at back of the unit with a 31mm spacer.









In the interests of continuing design development and product improvement we reserve the right to change colours, designs and specifications or method of manufacture.

Such changes may be made without prior notice and without incurring any obligation. All units are manufactured to within normal tolerances. Natural wood is used in some of the kitchens. As wood is a natural living material with an endless variety of grains and textures, some natural colour and grain variation evident on installation will diminish dramatically over a few months as the wood is exposed to light. The expression "solid wood" refers to door and drawer fronts only. Indications of colourways throughout this brochure are as accurate as the printing process will allow. E&OE. January 2018.





Proud to be Built in Great Britain

Here at LochAnna we go above and beyond to make sure that all of our kitchen ranges are innovative, flexible in design and provide choice for every customer taste, style and trend

Having over 300 years worth of industry experience between us at LochAnna helps. We know that a kitchen not only has to look great, it also has to work well and last. We believe that we have covered everything - choice, flexibility and quality guarantees on every range

Our products, developed by us and our partners are amongst the best in the world with awards for production and quality





The kitchen has a lot to live up to...

...a space to entertain, a place where meals are cooked or a point where busy families gather.

With 113 superb ranges and a wide range of accessories to choose from, we can help create the kitchen you need for your life.

